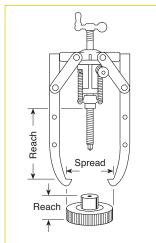
PULLERS

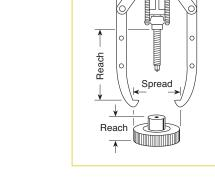
Hydraulic 5, 10, 171/2, 30 & 50 Ton



Remove gears, bearings, and other press-fitted parts with speed and ease.

- Broad capacity range of 5, 10, 17¹/₂, 30 and 50 tons.
- 5 and 10 ton sets include: single-acting, spring return hydraulic cylinder with hose, coupler and dust cap; single-speed hydraulic hand pump; puller.
- 17¹/₂, 30 and 50 tons sets include: Power-Twin[®] single acting, spring return hydraulic cylinder with hose, coupler and dust cap; single-speed hydraulic hand pump; puller, adjusting screw and crank.
- Hydraulic cylinder of all models is readily removable from puller for use with pump in other hydraulic applications. You get maximum maintenance versatility for your investment.

Fed. Spec.: GGG-P-00781-D



5 ton capacity, 2/3 jaw puller -

No. PH53C - Combination 2-jaw/3-jaw puller set. Includes 1057 5 ton puller, RPS55 hydraulic set (C55C cylinder, P12 10,000 psi hand pump, fittings, coupler, and 6 ft. hose), and 309874 pushing adapter. Wt., 20 lbs.

No. PH53CR - Combination 2-jaw/3-jaw puller set. Includes 1057 5 ton puller, C55C cylinder, and 309874 pushing adapter. Wt., 12 lbs.

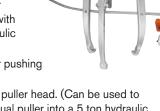
No. 1057 - 5 ton cap. 2-jaw/3-jaw puller only. Wt., 7.8 lbs.

Available components-

No. 309874 - ⁵/₈" diameter pushing adapter. (Included with PH53C and PH53CR hydraulic puller sets). Wt., 0.3 lb.

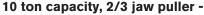
No. 309875 - ⁷/₈" diameter pushing adapter. Wt., .8 lb.

No. 47997 - 2-way/3-way puller head. (Can be used to convert No. 1038 7 ton manual puller into a 5 ton hydraulic puller). Wt., 2.3 lbs.



PH103C

PH53CR



No. PH103C - Combination 2-jaw/3-jaw puller; 10 ton capacity. Set includes 1060 10 ton puller, RPS1010 cylinder and pump set, and 202179 threaded adapter. Wt., 52 lbs.

No. PH103CR - Combination 2-jaw/3-jaw puller, 10 ton capacity. Set includes 1060 10 ton puller, 202179 threaded adapter, and C1010C cylinder only. (Pump and hose not included). Wt., 32 lbs.

No. 1060 - Combination 2-jaw/3-jaw puller only; 10 ton capacity. (Cylinder and pump set, hose, coupler, and adapter No. 202179 not included). Wt., 17 lbs.

NOTE: This puller may be used with any 10 ton single-acting cylinder having a 21/4"-14 straight collar thread.





17½ ton capacity, 2-jaw puller -

No. PH172 – 2-jaw puller with RT172 center-hole Power-Twin® cylinder, cylinder half coupler, P55 pump, 6-ft. hose, hose half coupler, 1"–8 x 20" long adjusting screw, and adjusting crank. Wt., 61 lbs.

No. 1064 - Puller only. (Cylinder, pump, hose, coupler, screw, and crank not included). Wt., 22 lbs.

17½ ton capacity, 3-jaw puller -

No. PH173 – 3-jaw puller with RT172 center-hole Power-Twin® cylinder, cylinder half coupler, P55 pump, 6-ft. hose, hose half coupler, 1"– 8 x 20" long adjusting screw, and adjusting crank. Wt., 75 lbs.

No. PH173R - 3-jaw puller with screw and crank, and RT172 center-hole twin cylinder. Wt., 56 lbs.

No. 1066 - Puller only. (Cylinder, pump, hose, coupler, screw, and crank not included). Wt., 36 lbs.

30 ton capacity, 3-jaw puller -

No. PH303 – 3-jaw puller with RT302 center-hole Power-Twin® cylinder, cylinder half coupler, P55 pump, 6-ft. hose, hose half coupler, 1¹/₄" – 7 x 24" large adjusting screw, and adjusting crank. Wt., 149 lbs.

No. PH303R - 3-jaw puller with screw and crank, and RT302 center-hole twin cylinder. Wt., 130 lbs.

No. 1074 - Puller only. (Cylinder, pump, hose, coupler, screw, and crank not included). Wt., 90 lbs.

50 ton capacity, 3-jaw puller -

No. PH503 – 3-jaw puller with RT503 center-hole Power-Twin® cylinder, cylinder half coupler, P55 pump, 6-ft. hose, hose half coupler, 15/8" – 51/2 x 303/8" long adjusting screw, and adjusting crank.
Wt., 286 lbs.

No. 1080 — 3-jaw puller only. (Cylinder, pump, hose, coupler, screw, and crank not included). Wt., 191 lbs.

PULLER ONLY

			Jaw	Jaw	Jaw	Jaw	
Order	Сар.		Reach	Spread	Thickness	Width	Wt.
No.	(Tons)	Jaws	(in.)	(in.)	(in.)	(in.)	(lbs.)
1057	5	2/3	83/4	111/2	11/32	63/64	7.8
1060	10	2/3	15	17	9/16	63/64	17
1064	171/2	2	111/2	16	13/16	1 9/32	22
1066	171/2	3	111/2	20	13/16	19/32	36
1074	30	3	197/16	34	11/8	1 ⁵ / ₈	90
1080	50	3	275/8	44	113/32	17/8	191

▲ CAUTION: Always use a 3-jaw puller where clearance permits in order to provide a more stable setup and a more even pulling force.

